

1206 Package SMD LED 0.5mm Height

Description

The major breakthrough in VS 58H8 is Yellow-orange color emitted, package in dimension L x W x H, 3.2 * 1.5 * 0.5mm. The dice used in this series is AlGalnP material rather than the conventional GaP and GaAsP/GaP. The advantages of AlGalnP are low power consumption and obtaining high luminous intensity under low current driving condition. The Wavelengths and Luminous Intensities of this series are grouped under 20mA for uniformity. These LED are suitable for multiple usages in series connection applications.

VS 58H8



Applications

- Industrial control systems signal indicator
- Automotive features
- Front panel indicator
- · Status indication





Electronic Optical Characteristics (at 20mA):

Part Number	Emitted Color	λ (nm)		Lens	lv(mcd)		View	VF(V)	
		λd	λр	Color	Min.	Тур.	Angle	Тур.	Max.
VS 58H8	Yellow-orange	605	611	Clear	36	58	140	2.0	2.4

Absolute Maximum Ratings (at Ta=25 $^{\circ}$ C)

P _D (mW)	IFP(mA)	IF(mA)	Iron Solder (℃)	$IR(uA)@V_{R=}5V$	Topr(℃)	Tstg(℃)
60	100*	25	350 ± 5 for 3 sec.	10	-40~+85	-40~+100

Note: Please take note the Absolute Maximum Rating values. Any operation beyond the specify ratings in this table will result degradation of LED life-span and may cause LED to fail.

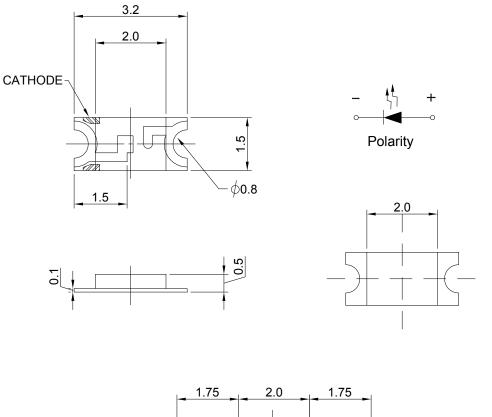
*IFP: Peak Forward Current under 1/10 duty, 1KHz condition

Version:3.0 Spec: VS 58H8 Page 1 of 5



Package Dimension:

unit: mm



Recommended Soldering Pad

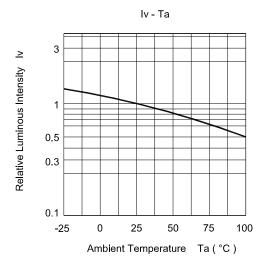
Notes:

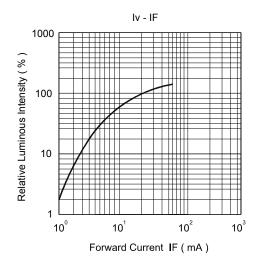
- 1. All dimensions are millimeters.
- 2. Tolerance is \pm 0.2mm unless otherwise specified.
- 3. Specifications are subject to change without notice.

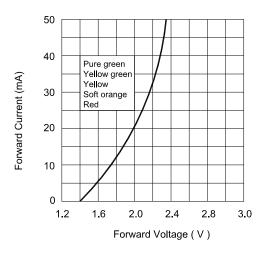
Version:3.0 Spec: VS 58H8 Page 2 of 5

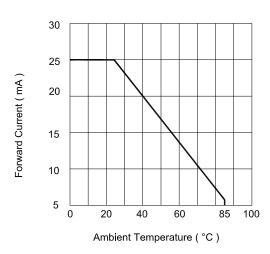


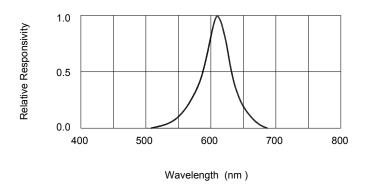
Optical Characteristics Curves







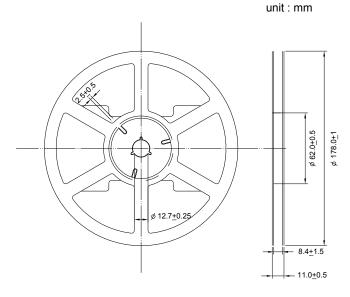




Version:3.0 Spec: VS 58H8 Page 3 of 5



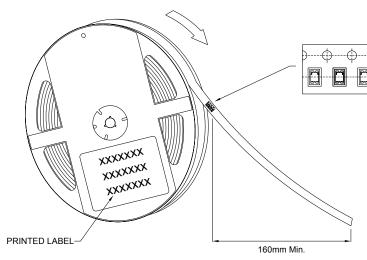
Reel Dimension:



Note:

Available in 8mm carrier tape on 178mm diameter reels. (3,000 pieces)

USER FEED DIRECTION

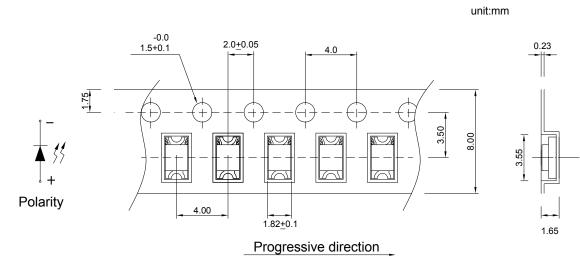


Note:

A spacing of approximately 160mm between the front edge of tape

Polarity

Tape Dimension:



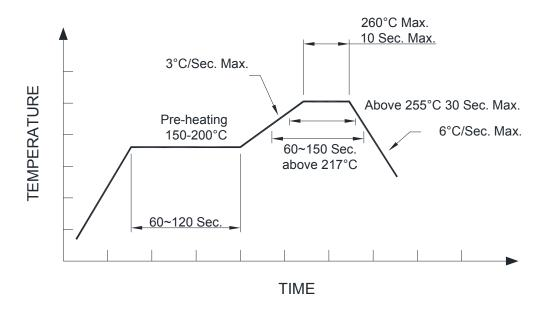
Version:3.0

Spec: VS 58H8

Page 4 of 5



Recommended Pb-free re-flow soldering profile:



Note:

All the specifications listed in this data sheet are suitable for general electronic equipment, office equipment and communication devices. Kindly consult Sales Representatives for specific reliabilities request, Forward Voltage, Luminous Intensity, Wavelength, Radiant Power or Viewing Angle.

Version:3.0 Spec: VS 58H8 Page 5 of 5